























Contents

Chain Link	6
Straining and Gate Post Types, Chain Link	17
Strained Wire	18
Close Board Fencing	21
Close Board or Palisade Fencing	32
Concrete Post and Panel	40
Slotted Posts - Round Top	42
Spurs	45
Slotted Posts - Pyramid Top	46
Universal Posts	48
Barrel Posts	49
Acoustic Fence	50

Contact details

Surrey

Allen Concrete 36 - 38 Willow Lane Mitcham Surrey CR4 4NA

T: 020 8687 2222

E: sales@allenconcrete.co.uk www.allenconcrete.co.uk

Northamptonshire

Allen Concrete 35 - 37 Rixon Road Wellingborough Northamptonshire NN8 4BA

T: 01933 276 848

All dimensions quoted are nominal. Specification may vary according to point of manufacture.

The standard products listed in this brochure are normally available from stock. Units are to our standard pattern and specification. Other types are available on application. To find out more about any of our products or to discuss a specific project with us please get in touch with either of our offices above.

CE Marking

From 1st July 2013, under the Construction Products Regulation (CPR), it has been mandatory for manufacturers and distributors to declare the performance and apply CE marking to any of their products which are covered by a harmonised European standard (hEN). Any products that do not fall under the scope of a harmonised European standard must not carry CE Marking. For information on CE marked products and Declarations of Performance, please contact one of our Sales Offices.

0.9m CHAIN LINK



All measurements in mm

POSTS 450 mm IN GROUND

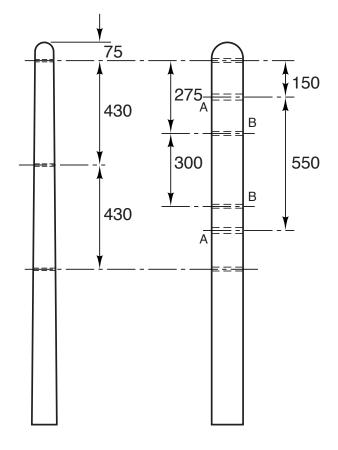
Code	Name	Height	Width	Depth
09L	intermediate post	1425	100	75

POSTS 600 mm IN GROUND

Code	Name	Height	Width	Depth
09	intermediate post	1575	100	75
09T4	straining post	1575	100	100
09G4	gate post	1575	100	100
09S4	strut	1500	75	75

LINE WIRES: 3 No. at 430 mm centres. Intermediate posts 10 mm holes, straining holes 16 mm.

GATE POST HOLING: 2 No. 25 mm gate hanging holes A at 550 mm centres. 2 No. 16 mm gate shutting holes B at 300 mm centres.



1.2m CHAIN LINK



All measurements in mm

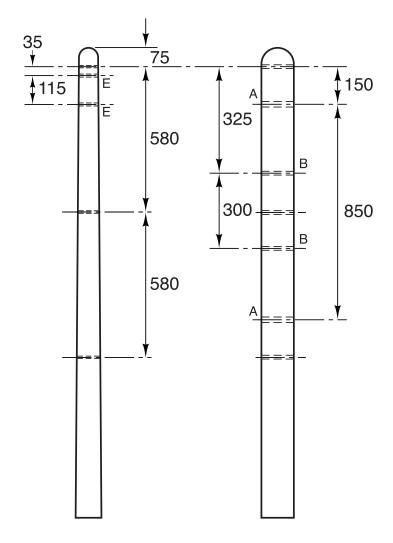
POSTS 600 mm IN GROUND

Code	Name	Height	Width	Depth
12	intermediate post	1875	125	75
12T	straining post	1875	125	125
12G	gate post	1875	125	125
12S	strut	1830	100	75
1241	intermediate post	1875	100	75
12T4	straining post	1875	100	100
12S	strut	1830	100	75

LINE WIRES: 3 No. at 580 mm centres. Intermediate posts 10 mm holes, straining holes 16 mm.

GATE POST HOLING: 2 No. 22 mm gate hanging holes A at 850 mm centres. 2 No. 16 mm gate shutting holes B at 300 mm centres.

EXTENSION BRACKETS: 2 No. 12 mm holes E at 115 mm centres for steel barbed wire extension brackets. On posts for side hung gates use top hanging hole for lower bracket fixing. Not standard on CORNER and BACK HUNG gate posts. Not provided on types 124I and 12T4.



1.4m CHAIN LINK



All measurements in mm

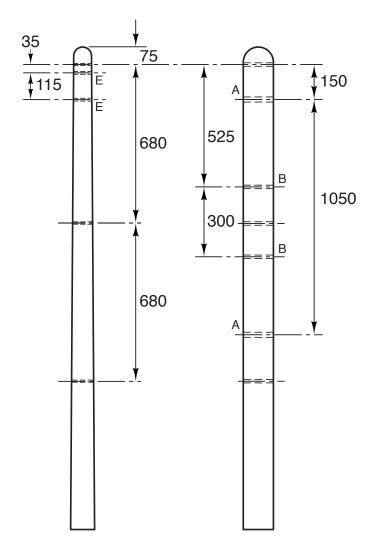
POSTS 600 mm IN GROUND

Code	Name	Height	Width	Depth
14	intermediate post	2075	125	75
14T	straining post	2075	125	125
14G	gate post	2075	125	125
14S	strut	1980	100	75
144	intermediate post	2075	100	75
14T4	straining post	2075	100	100
14S	strut	1980	100	75

LINE WIRES: 3 No. at 680 mm centres. Intermediate holes 10 mm holes, straining posts 16 mm.

GATE POST HOLING: 2 No. 22 mm gate hanging holes A at 1050 mm centres. 2 No. 16 mm gate shutting holes B at 300 mm centres.

EXTENSION BRACKETS: 2 No. 12 mm holes E at 115 mm centres for steel barbed wire extension brackets. On posts for side hung gates use top hanging hole for lower bracket fixing. Not standard on CORNER and BACK HUNG gate posts. Not provided on types 144 and 14T4.



1.5m CHAIN LINK



All measurements in mm

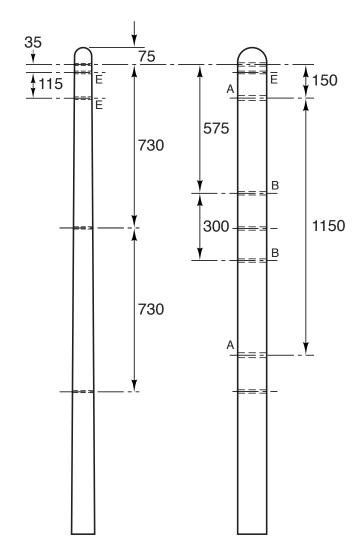
POSTS 600 mm IN GROUND

Code	Name	Height	Width	Depth
15	intermediate post	2175	125	75
15T	straining post	2175	125	125
15G	gate post	2175	125	125
15S	strut	2130	100	75

LINE WIRES: 3 No. at 730 mm centres. Intermediate posts 10 mm holes, straining holes 16 mm.

GATE POST HOLING: 2 No. 22 mm gate hanging holes A at 1150 mm centres. 2 No. 16 mm gate shutting holes B at 300 mm centres.

EXTENSION BRACKETS: 2 No. 12 mm holes E at 115 mm centres for steel barbed wire extension brackets. On posts for side hung gates use top hanging hole for lower bracket fixing. Not standard on CORNER and BACK HUNG gate posts.



1.8m CHAIN LINK



All measurements in mm

POSTS 600 mm IN GROUND

Code	Name	Height	Width	Depth
18L	intermediate post	2475	125	75

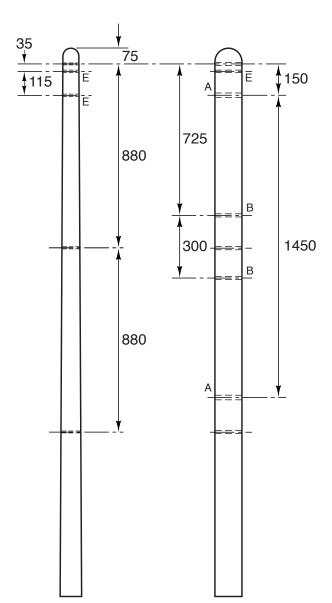
POSTS 760 mm IN GROUND

Code	Name	Height	Width	Depth
18	intermediate post	2625	125	75
18T	straining post	2625	125	125
18G	gate post	2625	125	125
18S	strut	2595	100	75
18 & 18	RT available in extra lei	nath un t	0 2925	

LINE WIRES: 3 No. at 880 mm centres. Intermediate posts 10 mm holes, straining holes 16 mm.

GATE POST HOLING: 2 No. 22 mm gate hanging holes A at 1450 mm centres. 2 No. 16 mm gate shutting holes B at 300 mm centres.

EXTENSION BRACKETS: 2 No. 12 mm holes E at 115 mm centres for steel barbed wire extension brackets. On posts for side hung gates use top hanging hole for lower bracket fixing.Not standard on CORNER and BACK HUNG gate posts.



1.8m CHAIN LINK

AND 3 ROWS BARBED WIRE

All measurements in mm

CRANKED TOP: POSTS 760 mm IN GROUND

Code	Name	Height	Width	Depth
18C	intermediate post	3075	125	75
18CT	straining post	3075	125	125
18S	strut	2595	100	87

Specify inward or outward crank for straining posts. 18C and 18CT available in extra lengths up to 3675.

VERTICAL EXTENSION:POSTS 760 mm IN GROUND

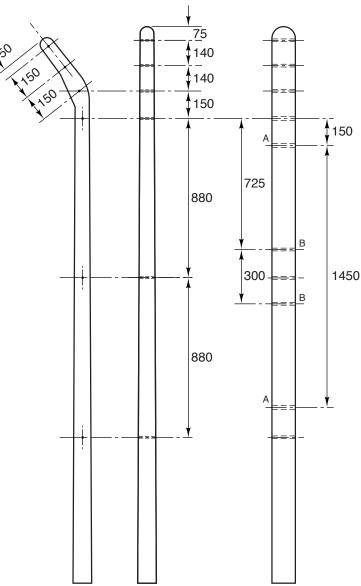
Code	Name	Height	Width	Depth
18V	intermediate post	3075	125	75
18VT	straining post	3075	125	125
18VG	gate post	3075	125	125
18VG6	gate post	3075	150	150
18S	strut	2595	100	87

LINE WIRES: 3 No. at 880 mm centres. Intermediate posts 10 mm holes, straining holes 16 mm.

BARBED WIRE: 3 No. at 150 mm centres (140 mm vertical extensions). Intermediate posts 10 mm holes, straining holes 16 mm.

GATE POST HOLING: 2 No. 22 mm gate hanging holes A at 1450 mm centres. 2 No. 16 mm gate shutting holes B at 300 mm centres.





2.0m CHAIN LINK

All measurements in mm

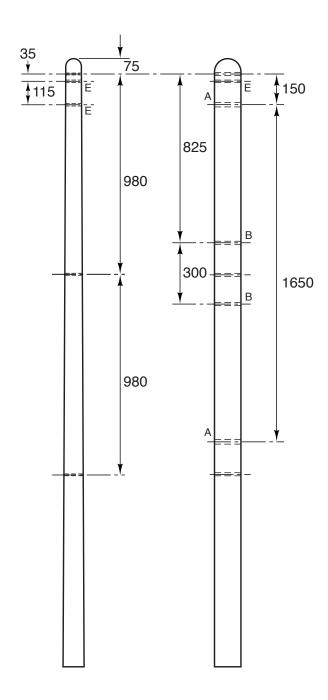
POSTS 760 mm IN GROUND

Code	Name	Height	Width	Depth
20	intermediate post	2825	125	75
20T	straining post	2825	125	125
20G	gate post	2825	125	125
215S	strut	2895	100	87

LINE WIRES: 3 No. at 980 mm centres. Intermediate posts 10 mm holes, straining holes 16 mm.

GATE POST HOLING: 2 No. 22 mm gate hanging holes A at 1650 mm centres. 2 No. 16 mm gate shutting holes B at 300 mm centres.

EXTENSION BRACKETS: 2 No. 12 mm holes E at 115 mm centres for steel barbed wire extension brackets. On posts for side hung gates use top hanging hole for lower bracket fixing. Not standard on CORNER and BACK HUNG gate posts.





2.15m CHAIN LINK



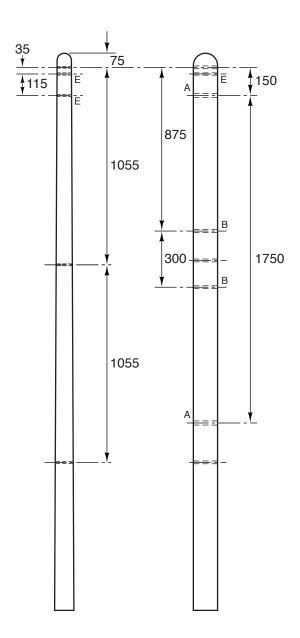
POSTS 760 mm IN GROUND

Code	Name	Height	Width	Depth
215	intermediate post	2975	125	75
215T	straining post	2975	125	125
215G	gate post	2975	125	125
215S	strut	2895	100	87

LINE WIRES: 3 No. at 1055 mm centres. Intermediate posts 10 mm holes, straining holes 16 mm.

GATE POST HOLING: 2 No. 22 mm gate hanging holes A at 1750 mm centres. 2 No. 16 mm gate shutting holes B at 300 mm centres.

EXTENSION BRACKETS: 2 No. 12 mm holes E at 115 mm centres for steel barbed wire extension brackets. On posts for side hung gates use top hanging hole for lower bracket fixing. Not standard on CORNER and BACK HUNG gate posts.





2.15m CHAIN LINK

AND 3 ROWS BARBED WIRE

All measurements in mm

CRANKED TOP:

POSTS 760 mm IN GROUND

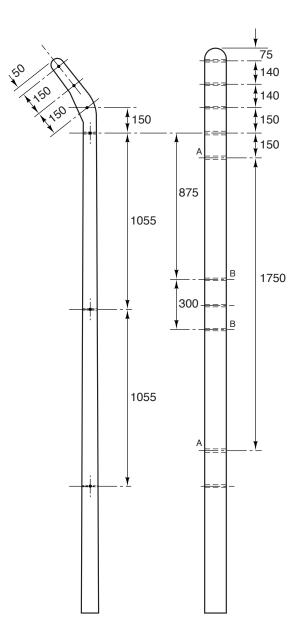
Code	Name	Height	Width	Depth
215C	intermediate post	3375	125	75
215CT	straining post	3375	125	125
215VG	gate post	3375	125	125
215S	strut	2895	100	87

Specify inward or outward crank for straining posts. 215C and 215CT available in extra lengths up to 3675.

LINE WIRES: 3 No. at 1055 mm centres. Intermediate posts 10 mm holes, straining holes 16 mm.

BARBED WIRE: 3 No. at 150 mm centres. Intermediate posts 10 mm holes, straining holes 16 mm.

GATE POST HOLING: 2 No. 22 mm gate hanging holes A at 1750 mm centres. 2 No. 15 mm gate shutting holes B at 300 mm centres.





2.4m CHAIN LINK

All measurements in mm

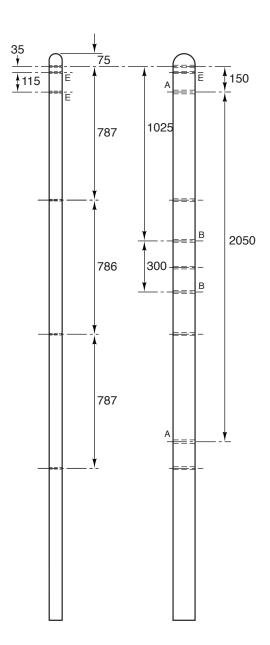
POSTS 760 mm IN GROUND

Name	Height	Width	Depth
intermediate post	3225	125	100
straining post	3325	150	150
gate post	3325	150	150
strut	3350	100	100
	intermediate post straining post gate post	intermediate post 3225 straining post 3325 gate post 3325	intermediate post 3225 125 straining post 3325 150 gate post 3325 150

LINE WIRES: 4 No. at 787 mm, 786 mm and 787 mm centres. Intermediate posts 10 mm holes, straining holes 16 mm.

GATE POST HOLING: 2 No. 22 mm gate hanging holes A at 2050 mm centres. 2 No. 16 mm gate shutting holes B at 300 mm centres.

EXTENSION BRACKETS: 2 No. 12 mm holes E at 115 mm centres for steel barbed wire extension brackets. On posts for side hung gates use top hanging hole for lower bracket fixing. Not standard on CORNER and BACK HUNG gate posts.





2.4m CHAIN LINK

AND 3 ROWS BARBED WIRE

All measurements in mm

CRANKED TOP:

POSTS 760 mm IN GROUND

Code	Name	Height	Width	Depth
24C	intermediate post	3675	125	100
24CT	straining post	3675	150	150
24S	strut	3350	100	100

Specify inward or outward crank for straining posts.

VERTICAL EXTENSION:

POSTS 760 mm IN GROUND

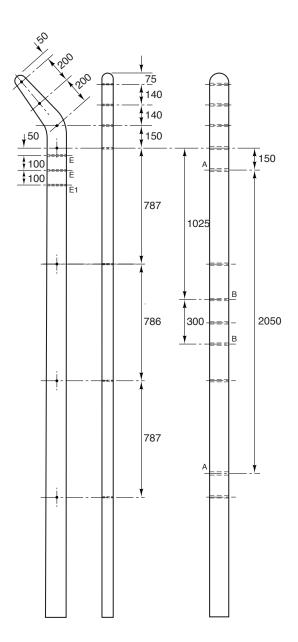
Code	Name	Height	Width	Depth
24V	intermediate post	3675	125	100
24VT	straining post	3675	150	150
24VG	gate post	3675	150	150
24S	strut	3350	100	100

LINE WIRES: 4 No. at 787 mm, 786 mm and 787 mm centres. Intermediate posts 9 mm holes, straining holes 15 mm.

BARBED WIRE: 3 No. at 200 mm centres (140 mm vertical extensions). Intermediate posts 9 mm holes, straining holes 15 mm.

GATE POST HOLING: 2 No. 22 mm gate hanging holes A at 2050 mm centres. 2 No. 15 mm gate shutting holes B at 300 mm centres.

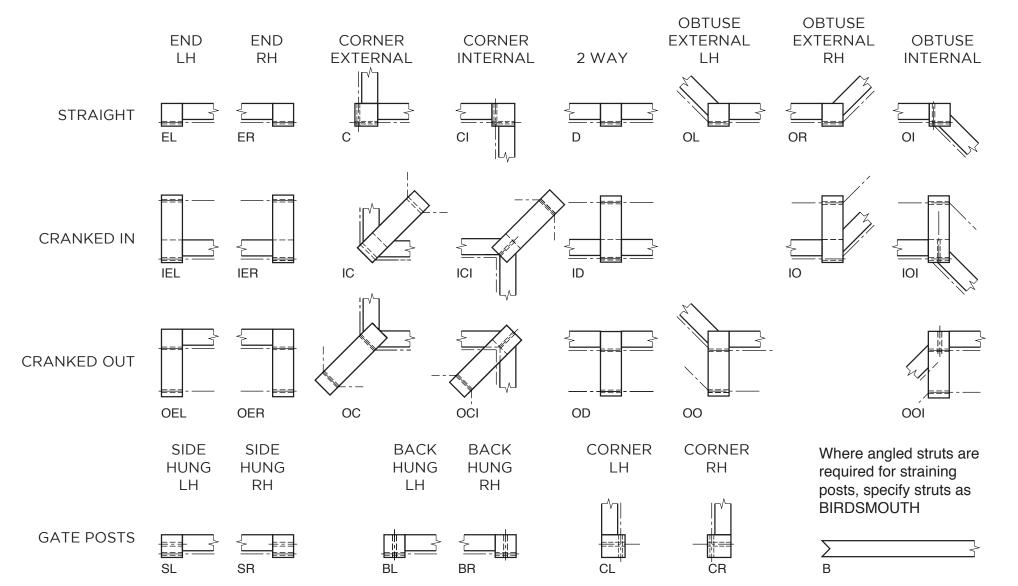
EXTENSION BRACKETS: 2 No. 12 mm holes E at 100 mm centres cranked top intermediate posts, 3 No. 12 mm holes E and E1 at 100 mm centres cranked top straining posts.





STRAINING AND GATE POST TYPES, CHAIN LINK





STRAINED WIRE

3 WIRE, 330mm CENTRES

All measurements in mm

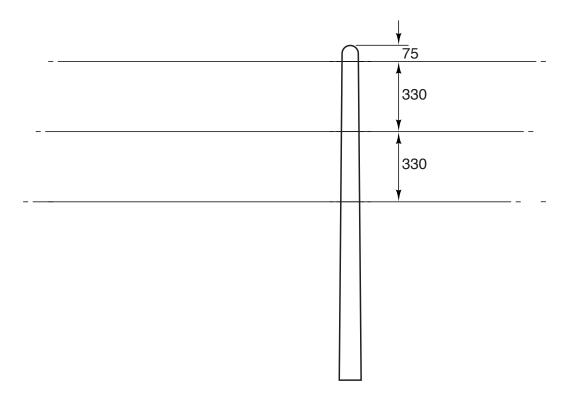
POSTS 450 mm IN GROUND

Code	Name	Height	Width	Depth
09L int	ermediate post	1425	100	75

POSTS 600 mm IN GROUND

Code	Name	Height	Width	Depth
09	intermediate post	1575	100	75
09T	straining post	1575	100	100
3WS	strut (slotted)	1500	100	75





LINE WIRES: 3 No. at 330 mm centres. Intermediate posts 10 mm holes, straining holes 16 mm, struts slotted.

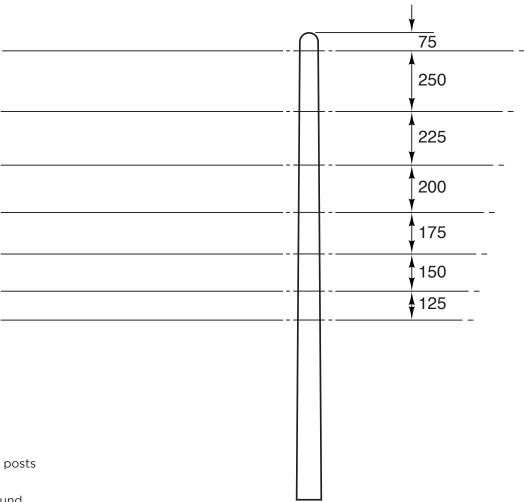
STRAINED WIRE

MULTI WIRE, 250, 225, 200, 175, 150, 125 mm CENTRES



All measurements in mm

Code	Name	Height	Width	Depth
7	intermediate post	1950	125	75
7T	straining post	2285	125	125
210WS	strut (slotted)	2150	100	100



LINE WIRES: 7 No. at 75, 250, 225, 200, 175, 150, 125 mm centres. Intermediate posts 9 mm holes, straining holes 15 mm, struts slotted.

DEPTH IN GROUND: Choose to suit height of fence required and nature of ground.

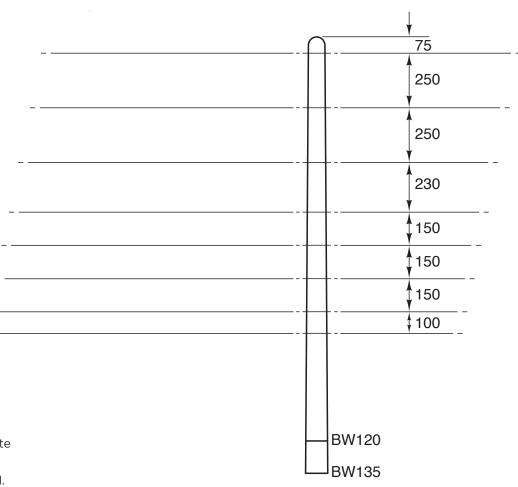
STRAINED WIRE

MULTI WIRE, BRITISH STANDARD SPACING, 250, 250, 230, 150, 150, 150, 100 mm CENTRES

All measurements in mm

Name	Height	Width	Depth
intermediate post	1875	123	75
intermediate post	2025	125	75
straining post	2025	125	125
straining post	2175	125	125
strut (slotted)	2150	100	100
	intermediate post intermediate post straining post straining post	intermediate post 1875 intermediate post 2025 straining post 2025 straining post 2175	intermediate post 1875 123 intermediate post 2025 125 straining post 2025 125 straining post 2175 125





LINE WIRES: 8 No. at 75, 250, 250, 230, 150, 150, 150, 100 mm centres. Intermediate posts 9 mm holes, straining holes 15 mm, struts slotted.

DEPTH IN GROUND: Choose to suit height of fence required and nature of ground.

MORTICED POSTS - ROUND TOP 100 x 100 AND GRAVEL BOARDS



All measurements in mm

POSTS 600 mm IN GROUND

Code	Name	Height	Width	Depth
09MLR	0.9m fence post	1550	100	100
12MLR	1.2m fence post	1850	100	100
14MLR	1.4m fence post	2050	100	100
15MLR	1.5m fence post	2150	100	100

POSTS 680 mm IN GROUND

Code	Name	Height	Width	Depth
18MLR	1.8m fence post	2500	100	100
20MLR	2.0m fence post	2700	100	100
20MLRC	1.8m/2.0m fence corner post	2700	100	100

GRAVEL BOARDS

Code	Name	Height	Width	Depth
188GR	gravel board	1885	150	50
230GR	gravel board	2300	150	50
260GR	gravel board	2600	150	50
288GR	gravel board	2885	150	50
300GR	gravel board	3000	150	50

ARRIS RAILS: Mortices 65 x 25 offset 30 mm from trowelled face of post.

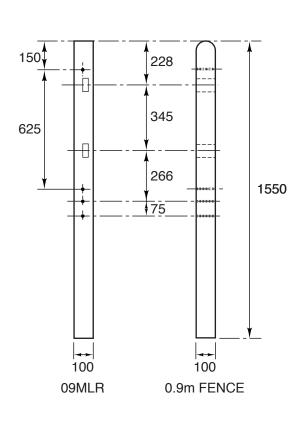
GRAVEL BOARDS: 2 No. 12mm holes on c/l.

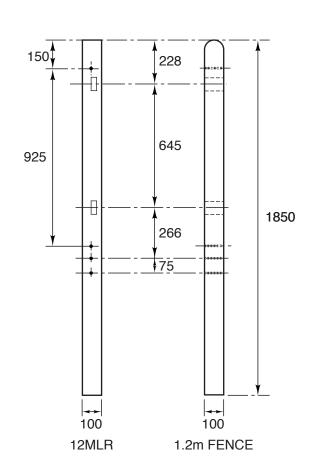
FILLETS: 12mm holes provided for attachment of fillets.

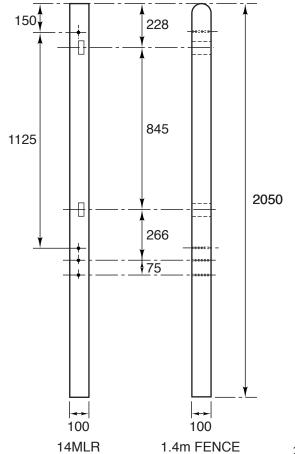
CORNER POSTS: Additional half-depth mortices at right angles. Gravel board holes repeated. Dimensions and other details as standard posts.

MORTICED POSTS - ROUND TOP 100 x 100

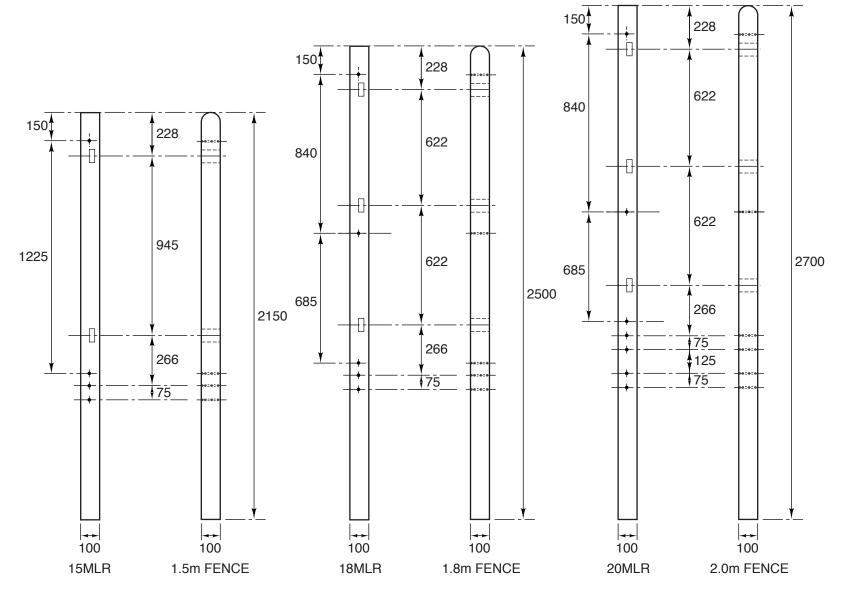












MORTICED POSTS - PYRAMID TOP 100 X 100 AND GRAVEL BOARDS



All measurements in mm

POSTS 600 mm IN GROUND

Code	Name	Height	Width	Depth
09ML4	0.9m fence post	1550	100	100
12ML4	1.2m fence post	1850	100	100
14ML4	1.4m fence post	2050	100	100
15ML4	1.5m fence post	2150	100	100

POSTS 680 mm IN GROUND

Code	Name	Height	Width	Depth
18ML4	1.8m fence post	2500	100	100
20ML4	2.0m fence post	2700	100	100
20ML4C	1.8m/2.0m fence corner post	2700	100	100

GRAVEL BOARDS

Code	Name	Height	Width	Depth
188GR	gravel board	1885	150	50
230GR	gravel board	2300	150	50
260GR	gravel board	2600	150	50
288GR	gravel board	2885	150	50
300GR	gravel board	3000	150	50

ARRIS RAILS: Mortices 65 x 25 on c/l.

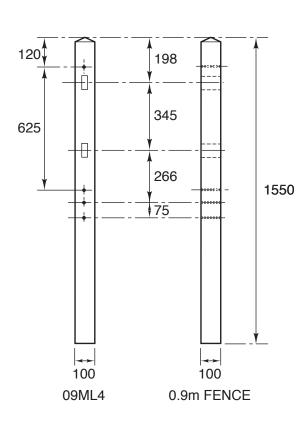
GRAVEL BOARDS: 2 No. 12mm holes on c/l.

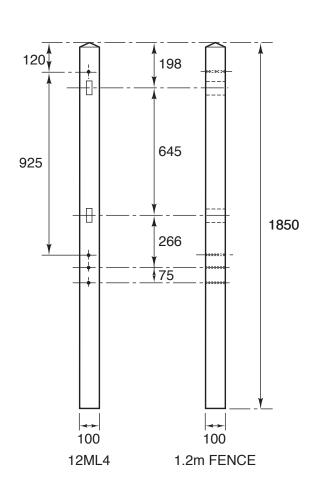
FILLETS: 12mm holes provided for attachment of fillets.

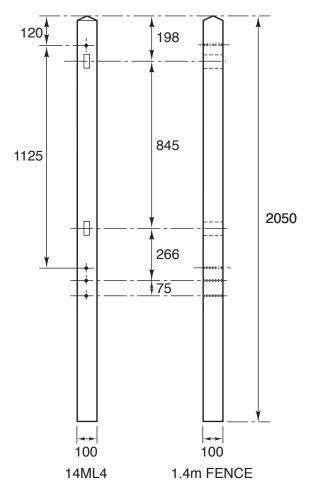
CORNER POSTS: Additional half-depth mortices at right angles. Gravel board holes repeated. Dimensions and other details as standard posts.

MORTICED POSTS - PYRAMID TOP 100 X 100



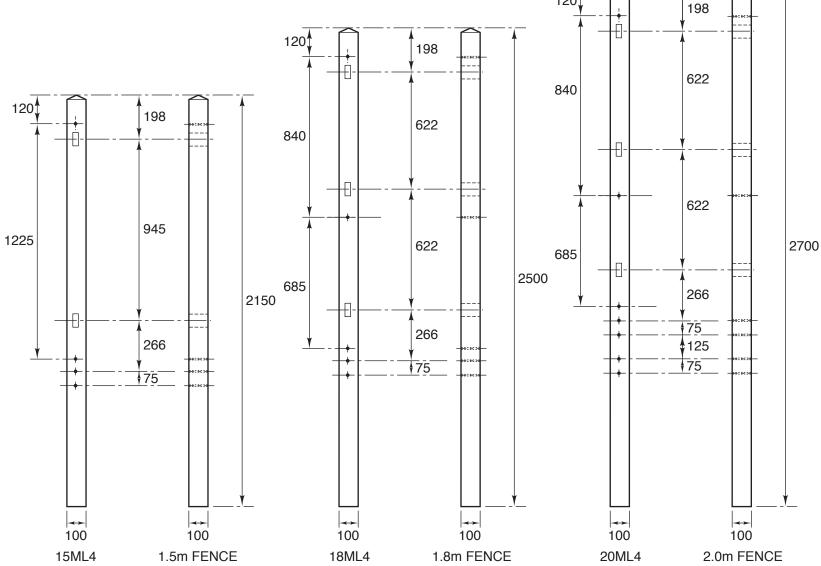






MORTICED POSTS - PYRAMID TOP 100 X 100





1201

MORTICED POSTS - ROUND TOP 115 x 115

All measurements in mm

POSTS 750 mm IN GROUND

Code	Name	Height	Width	Depth
18MS	1.8m fence post	2600	115	115
18MSC	1.8m fence corner post	2600	115	115
21MS	2.15m fence post	2900	115	115
21MSC	2.15m fence corner post	2900	115	115

CRANKED TOP:

POSTS 750 mm IN GROUND

Code	Name	Height	Width	Depth
18MSB	1.8m fence post	2985	115	115

GRAVEL BOARDS

Code	Name	Height	Width	Depth
188GR	gravel board	1885	150	50
230GR	gravel board	2300	150	50
260GR	gravel board	2600	150	50
288GR	gravel board	2885	150	50
300GR	gravel board	3000	150	50

ARRIS RAILS: Mortices 65 x 25 offset 35 mm from trowelled face of post.

COUNTER RAILS: 3 No. 12 holes offset 75.

GRAVEL BOARDS: 3 No. 12mm holes offset 75mm for bracket.

FILLETS: 12mm holes provided for attachment of fillets.

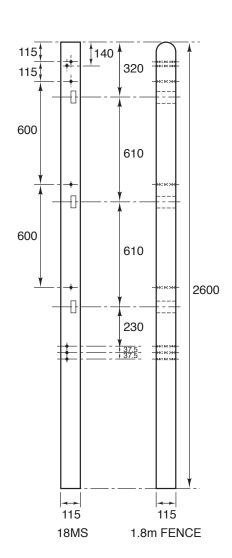
CORNER POSTS: Additional half-depth mortices at right angles. Counter rail and gravel board holes repeated. Dimensions and other details as standard posts.

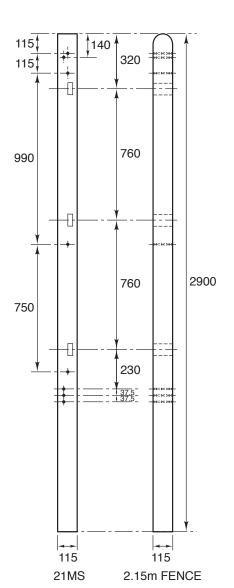
Not available in Cranked Top

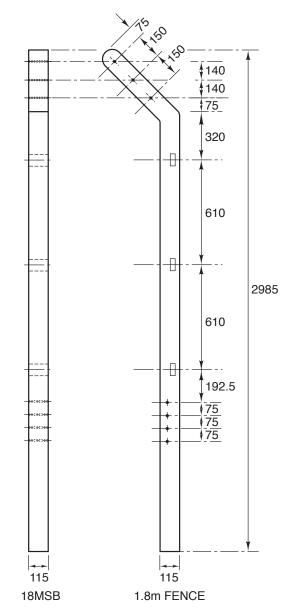


28

MORTICED POSTS - ROUND TOP 115 X 115









BS TYPE MORTICED POSTS AND GRAVEL BOARDS



POSTS 600 mm IN GROUND

Code	Name	Height	Width	Depth
12MB	1.2m fence post	1900	140	115
12MBC	1.2m fence corner post	1900	140	115

POSTS 750 mm IN GROUND

Code	Name	Height	Width	Depth
15MB	1.5m fence post	2350	140	115
18MB	1.8m fence post	2650	140	115
20MB	2.0m fence post	2800	140	115
24MB	2.4m fence post	3250	140	115
18MBC	1.8m fence corner post	2650	140	115
20MBC	2.0m fence corner post	2800	140	115
24MBC	2.4m fence corner post	3250	140	115

GRAVEL BOARDS

Code	Name	Height	Width	Depth
188GR	gravel board	1885	150	50
230GR	gravel board	2300	150	50
260GR	gravel board	2600	150	50
288GR	gravel board	2885	150	50
300GR	gravel board	3000	150	50

ARRIS RAILS: Mortices 65 x 25 offset 36 mm from trowelled face of post. 2 No. 12mm holes through face to top mortice.

COUNTER RAILS: Mortices 50 x 32 offset 38 mm from face of post.

GRAVEL BOARDS: 4 No. 12mm holes offset 75 mm for bracket.

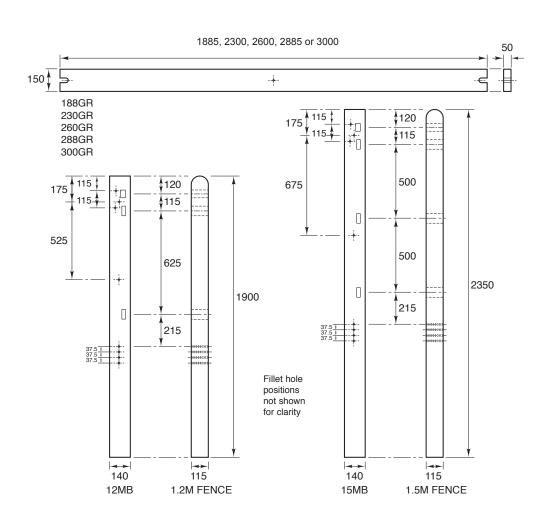
FILLETS: 12mm holes provided for attachment of fillets.

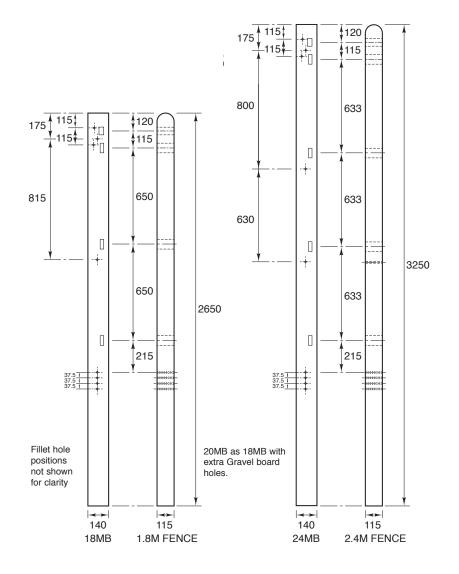
CORNER POSTS: Additional half-depth mortices at right angles. Gravel board holes repeated. Dimensions and other details as standard posts.



BS TYPE MORTICED POSTS AND GRAVEL BOARDS







LIGHTWEIGHT RECESSED TYPE POSTS AND GRAVEL BOARDS



All measurements in mm

POSTS 600 mm IN GROUND

Code	Name	Height	Width	Depth
09RGL	0.9m fence post	1450	125 - 100	110
105RGL	1.05m fence post	1600	125 - 100	110
12RGL	1.2m fence post	1750	125 - 100	110

POSTS 675 mm IN GROUND

Code	Name	Height	Width	Depth
15RGL	1.5m fence post	2050	125 - 100	110
18RGL	1.8m fence post	2500	125 - 100	110

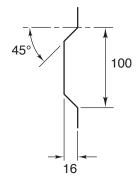
GRAVEL BOARDS

Code	Name	Height	Width	Depth
188GR	gravel board	1885	150	50
230GR	gravel board	2300	150	50
260GR	gravel board	2600	150	50
288GR	gravel board	2885	150	50
300GR	gravel board	3000	150	50

ARRIS RAILS: Recesses for arris rails as shown. 2 No. 12mm holes through each recess.

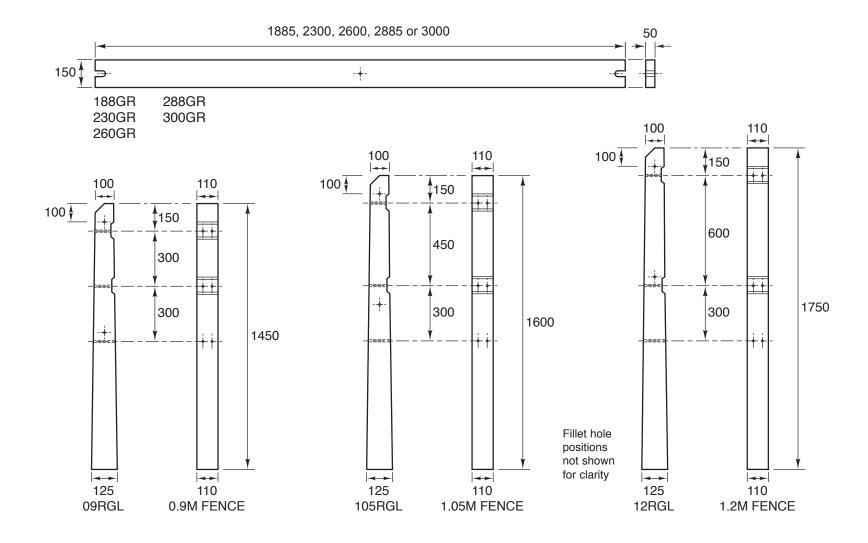
GRAVEL BOARDS: 2 No. 12mm holes for gravel boards.

FILLETS: 12mm holes provided for attachment of fillets.



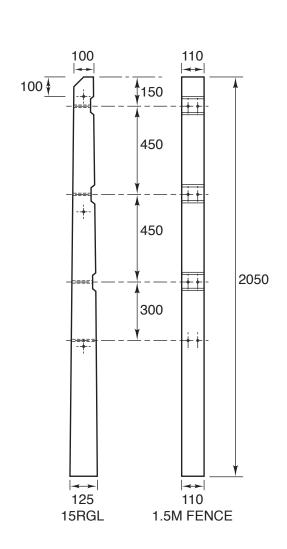
LIGHTWEIGHT RECESSED TYPE POSTS AND GRAVEL BOARDS

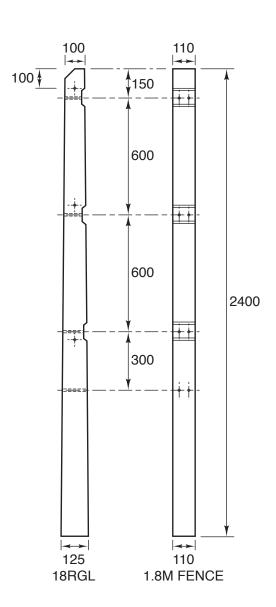




LIGHTWEIGHT RECESSED TYPE POSTS AND GRAVEL BOARDS









LIGHTWEIGHT RECESSED TYPE POSTS WITHOUT GRAVEL BOARDS



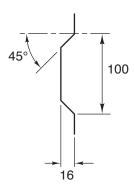
All measurements in mm

POSTS 600 mm IN GROUND

Code	Name	Height	Width	Depth
09RL	0.9m fence post	1450	125 - 100	110
105RL	1.05m fence post	1600	125 - 100	110
14RL	1.4m fence post	1900	125 - 100	110

POSTS 675 mm IN GROUND

Code	Name	Height	Width	Depth
18RL	1.8m fence post	2400	125 - 100	110



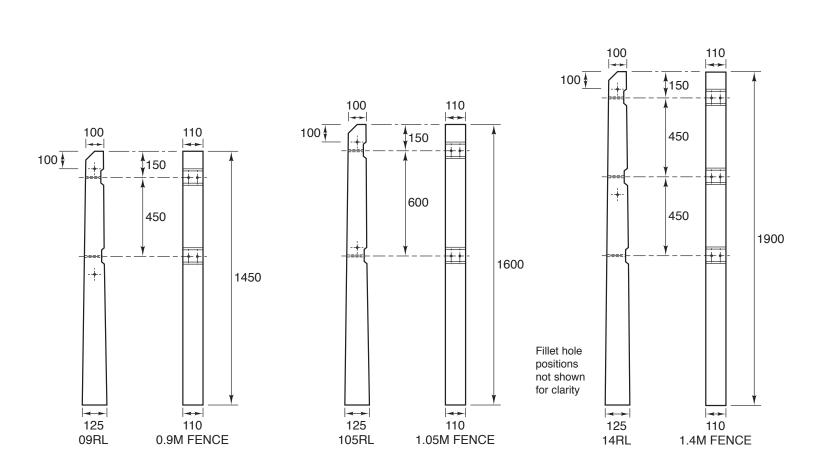
ARRIS RAILS: Recesses for arris rails as shown. 2 No. 12mm holes through each recess.

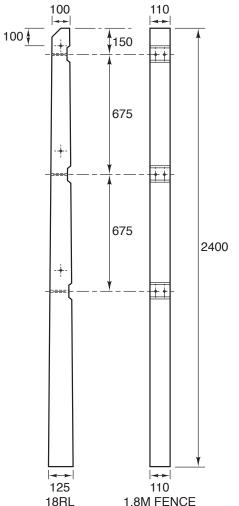
FILLETS: 12mm holes provided for attachment of fillets.

CLOSE BOARD OR PALISADE FENCING

LIGHTWEIGHT RECESSED TYPE POSTS WITHOUT GRAVEL BOARDS







CLOSE BOARD OR PALISADE FENCING



BS TYPE RECESSED POSTS AND GRAVEL BOARDS

All measurements in mm

POSTS 750 mm IN GROUND

Code	Name	Height	Width	Depth
18RG	1.8m fence post	2500	140 - 100	115
20RG	2.0m fence post	2700	140 - 100	115
24RG	2.4m fence post	3100	140 - 100	115

GRAVEL BOARDS

Code	Name	Height	Width	Depth
188GR	gravel board	1885	150	50
230GR	gravel board	2300	150	50
260GR	gravel board	2600	150	50
288GR	gravel board	2885	150	50
300GR	gravel board	3000	150	50

BS TYPE RECESSED POSTS WITHOUT GRAVEL BOARDS

POSTS 750 mm IN GROUND

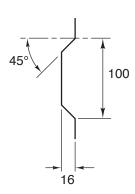
Code	Name	Height	Width	Depth
18R	1.8m fence post	2500	140 - 100	115

ARRIS RAILS: Recesses for arris rails as shown above. 2 No. 12mm holes through each recess.

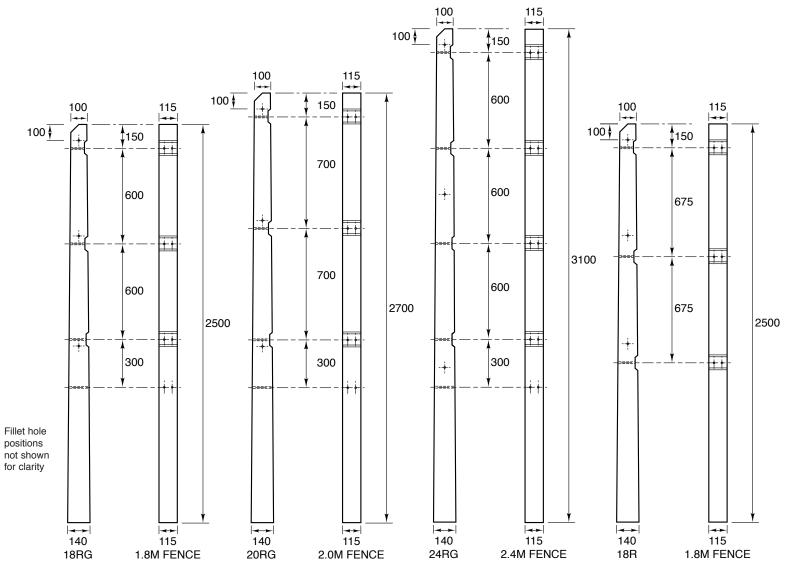
GRAVEL BOARDS: 2 No. 12mm holes for gravel boards.

FILLETS: 12mm holes provided for attachment of fillets.

CORNER POSTS: All corner posts 125 x 125 section. Recesses and gravel board holes repeated at right angles.







CONCRETE POST AND PANEL



All measurements in mm

Code 15PH 18PH 21PH 24PH 27PH 30PH 33PH 36PH 37PH 40PH 43PH 46PH 49PH 52PH	Intermediate post	Height 1500 1800 2100 2400 2700 3000 3300 3600 3700 4000 4300 4600 4900 5200	Width 125 125 125 125 125 125 125 125 175 175 200 200 200 200	Depth 100 100 100 100 100 100 100 125 125 150 150 150
15PC	Corner post	1500	125	125
18PC		1800	125	125
21PC		2100	125	125
24PC		2400	125	125
27PC		2700	125	125
30PC		3000	125	125
33PC		3300	125	125
36PC		3600	150	150
18PB	Intermediate post with integral bent over arm	3100	125	100
21PB	Intermediate post with integral bent over arm	3400	125	100
24PB	Intermediate post with integral bent over arm	3700	125	100
194P	Panel Panel with durite stone applied to back face	1940	300	47
194PD		1940	300	47


All panels have 5mm overlap and concealed joints 'J'

All panel posts have 2 No. 12mm Dia. holes at E 115mm centres for barbed wire extension brackets



Fence height in metres 0.9 1.2 1.5 1.8 2.1 2.4 No. of panels per bay 3 4 5 6 7 8





SLOTTED POSTS - ROUND TOP

FOR TIMBER PANELS



All measurements in mm

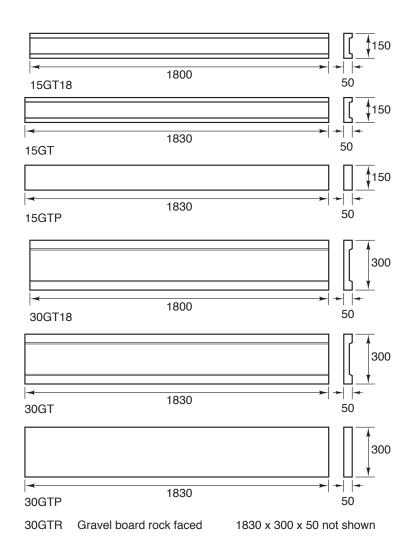
Code	Name	Height	Width	Depth	Code	Name	Hoigh+	Width	Donth
15P	Intermediate post	1500	100	85	15PC		Height 1500	125	Depth 125
	•					Corner post			
18P	Intermediate post	1800	100	85	18PC	Corner post	1800	125	125
21P	Intermediate post	2100	100	85	21PC	Corner post	2100	125	125
24P	Intermediate post	2400	100	85	24PC	Corner post	2400	125	125
27P	Intermediate post	2700	100	85	27PC	Corner post	2700	125	125
15PH	Intermediate post	1500	125	100	30PC	Corner post	3000	125	125
18PH	Intermediate post	1800	125	100	33PC	Corner post	3300	125	125
21PH	Intermediate post	2100	125	100	36PC	Corner post	3600	125	125
24PH	Intermediate post	2400	125	100		•			
27PH	Intermediate post	2700	125	100	15GT18	Gravel board recessed	1800	150	50
30PH	Intermediate post	3000	125	100	15GT	Gravel board recessed	1830	150	50
33PH	Intermediate post	3300	125	100	15GTP	Gravel board solid	1830	150	50
36PH	Intermediate post	3600	125	100	30GT18	Gravel board recessed	1800	300	50
					30GT	Gravel board recessed	1830	300	50
15PE	End post	1500	100	85	30GTP	Gravel board solid	1830	300	50
18PE	End post	1800	100	85		Gravel board rock faced	1830	300	50
21PE	End post	2100	100	85	3001K	Graver Doard rock raced	1030	300	50
24PE	End post	2400	100	85					
27PE	End post	2700	100	85					

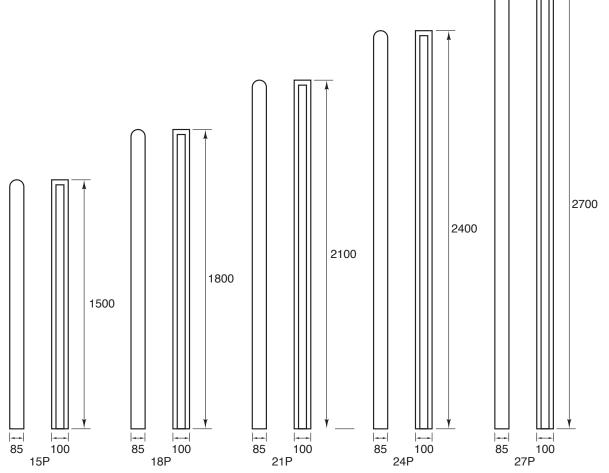
All posts have slots 56 - 50 x 25 deep.

SLOTTED POSTS - ROUND TOP

FOR TIMBER PANELS








SLOTTED POSTS - ROUND TOP

FOR TIMBER PANELS





SPURS

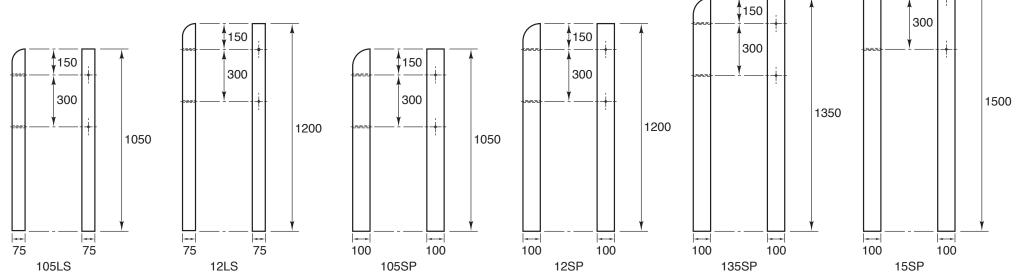


150

All measurements in mm

Code	Name	Height	Width	Depth
105LS	Spur	1050	75	75
12LS	Spur	1200	75	75
105SP	Spur	1050	100	100
12SP	Spur	1200	100	100
135SP	Spur	1350	100	100
15SP	Spur	1500	100	100

Holes 12mm diameter



SLOTTED POSTS - PYRAMID TOP

FOR TIMBER PANELS

All measurements in mm

Code 15P4 21P4 24P4 27P4 18P4	Intermediate post Intermediate post Intermediate post Intermediate post Intermediate post	Height 1500 2100 2400 2700 1800	Width 100 100 100 100 100	Depth 85 85 85 85 85
15P4E	End post	1500	100	85
21P4E	End post	2100	100	85
24P4E	End post	2400	100	85
27P4E	End post	2700	100	85
15P4C	Corner post Corner post Corner post Corner post Corner post	1500	125	125
18P4C		1800	125	125
21P4C		2100	125	125
24P4C		2400	125	125
27P4C		2700	125	125
15GT18 15GT 15GTP 30GT18 30GT 30GTP 30GTR	Gravel board recessed Gravel board recessed Gravel board solid Gravel board recessed Gravel board recessed Gravel board solid Gravel board solid Gravel board rock faced	1800 1830 1830 1800 1830 1830	150 150 150 300 300 300 300	50 50 50 50 50 50 50



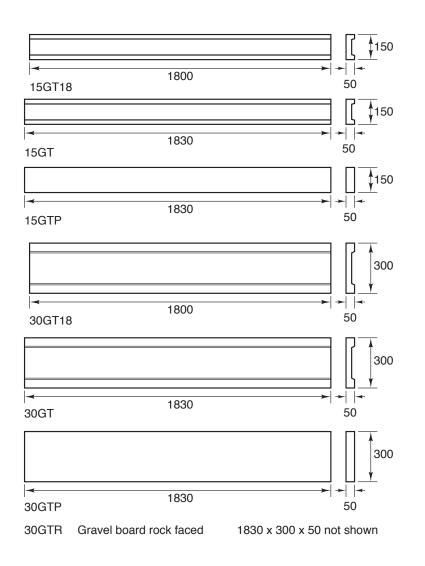
All posts have slots $56 - 50 \times 25$ deep.

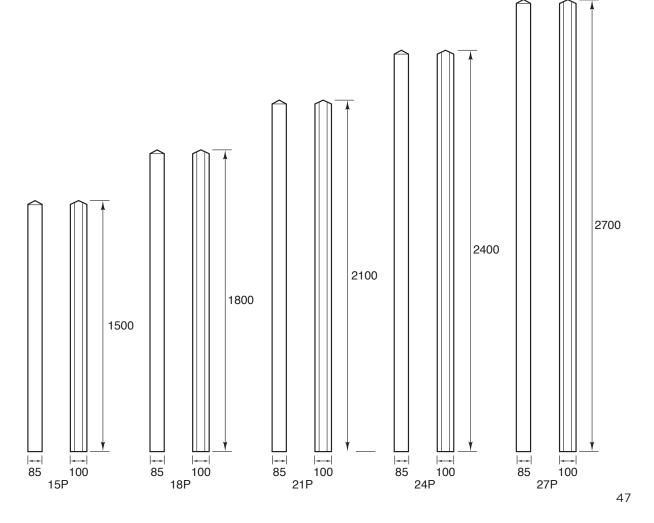
46

SLOTTED POSTS - PYRAMID TOP

FOR TIMBER PANELS





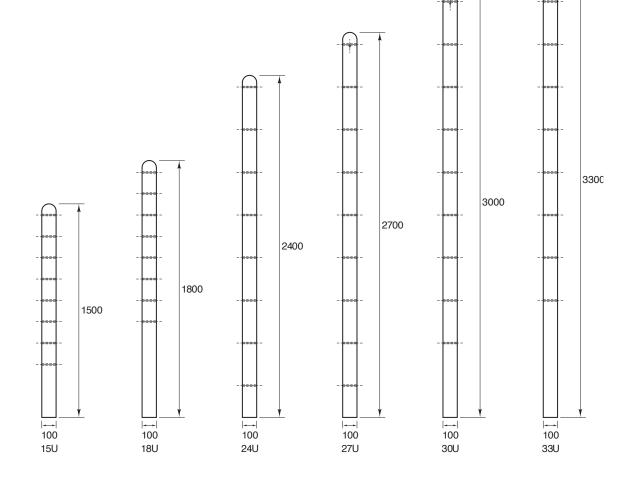


UNIVERSAL POSTS



All measurements in mm

Code	Height	Width	Depth
15U	1500	100	100
18U	1800	100	100
24U	2400	100	100
27U	2700	100	100
30U	3000	100	100
33U	3300	100	100



HOLING: 12mm holes at 75 mm from top then at 300mm.

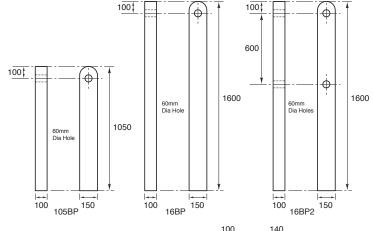
BARREL POSTS

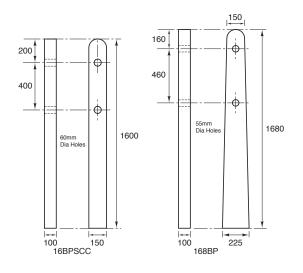
FOR TUBULAR STEEL RAIL

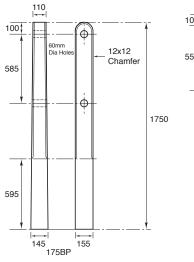
All measurements in mm

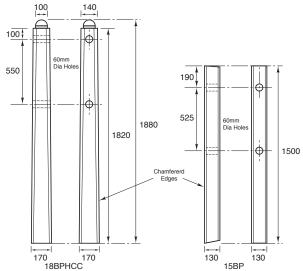
Code	Name	Height	Width	Depth	No. of holes
105BP	Post	1050	150	100	1 Hole
16BP	Post	1600	150	100	1 Hole
16BP2	Post	1600	150	100	2 Hole
16BPSCC	Post	1600	150	100	2 Hole
168BP	Post	1680	225 - 150	100	2 Hole
175BP	Post	1750	155	145 - 110	2 Hole
18BPHCC	Post	1880	170 - 140	170 - 100	2 Hole
15BP	Post	1500	130	130	2 Hole











ACOUSTIC FENCE

All measurements in mm

Code	Fence Height	Length of post	Number of Panels
AC9	900	1875	3
AC12	1200	2175	4
AC15	1500	2475	5
AC18	1800	2775	6
AC21	2100	3075	7
AC24	2400	3375	8
AC27	2700	3675	9
AC30	3000	3975	10
AC33	3300	4275	11
AC36	3600	4575	12

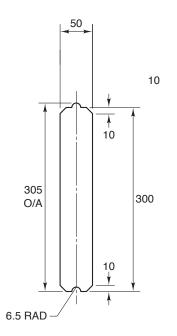
Post height 1875 - 4575 in 300 increments

160

200

200

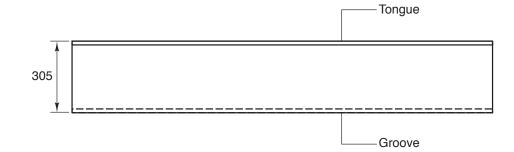
INTERMEDIATE POST





SECTION OF PANEL





Height module 300. Post centres 2010 for intermediate posts 200×160

Panels are available with either smooth or an exposed aggregate finish.



Surrey: Allen Concrete, 36 - 38 Willow Lane, Mitcham, Surrey CR4 4NA T: 020 8687 2222

Northamptonshire: Allen Concrete, 35 - 37 Rixon Road, Wellingborough, Northamptonshire NN8 4BA T: 01933 276 848

E: sales@allenconcrete.co.uk www.allenconcrete.co.uk